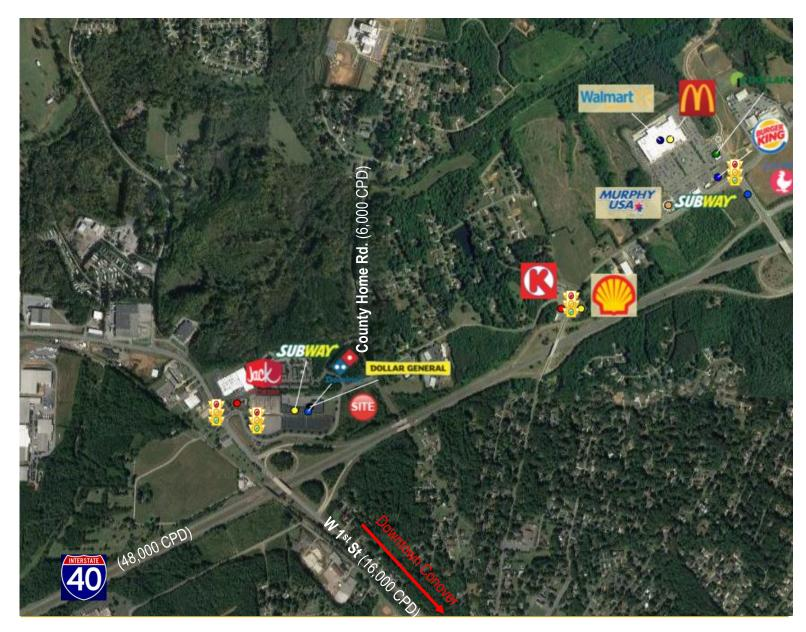
# 1.27 ACRES FOR SALE | CONOVER, NC

501 10<sup>TH</sup> STREET NW CONOVER, NC 28613



#### **SPECIFICATIONS**

**Price:** \$95,000 **Acreage:** 1.27 +/-**Zoning:** B-2

Topography: Rolling

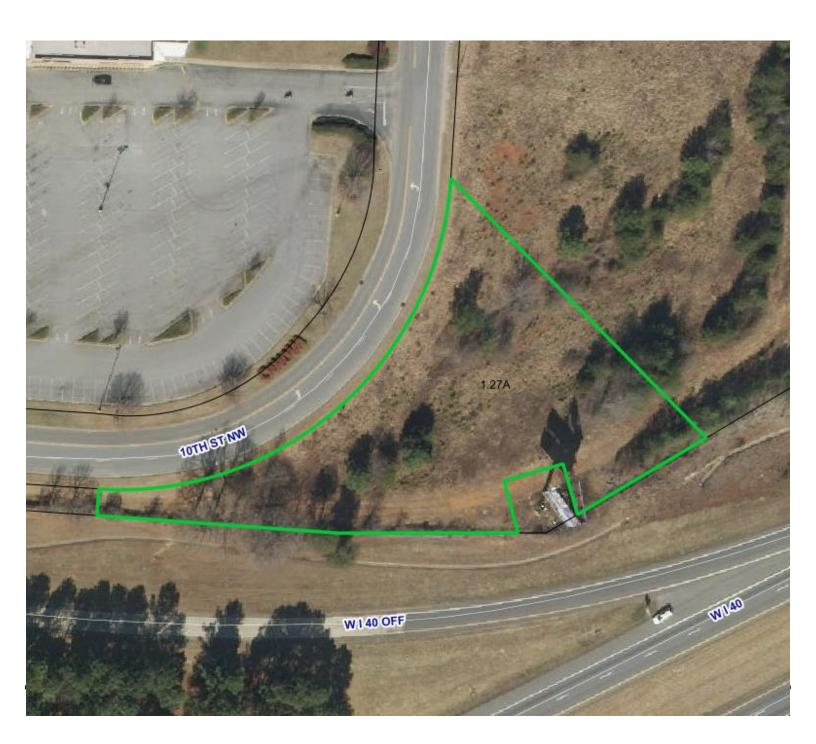
Location! Build your new building here and join Verizon Wireless, Jack in the Box, Subway, and Dominos Pizza. Visibility from the shopping center and I-40 and quick access to Hwy 70, County Home Rd, and hwy 16. Adjacent parcel is also for sale if you need to grow this site.

# COMMERCIAL FIRST Commercial Real Estate Site Selection

## Ryan Lovern

# SITE

501 10<sup>TH</sup> STREET NW CONOVER, NC 28613

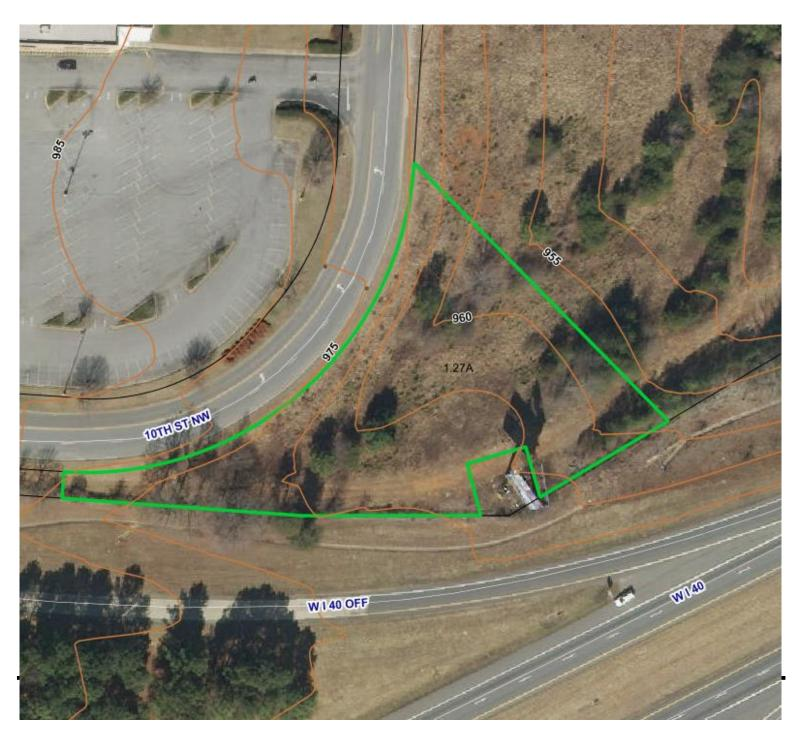




## **Ryan Lovern**

# 5' CONTOURS

501 10<sup>TH</sup> STREET NW CONOVER, NC 28613





## Ryan Lovern

# **DEMOGRAPHICS**

501 10<sup>TH</sup> STREET NW CONOVER, NC 28613

	1 Mile:	3 Miles:	5 Miles:
POPULATION: 2017			
Total Population	3,155	17,547	50,469
Median Age	40.7	39.3	38.3
Employees	2,348	20,157	43,334
Establishments	157	1,152	2,606
INCOME: 2017			
Median HH Income	\$48,045	\$43,250	\$45,215
Average HH Income	\$62,399	\$56,036	\$57,151
Per Capita Income	\$26,194	\$22,793	\$23,137
HOUSEHOLDS: 2017			
Total Households	1,319	7,110	20,319
HOUSING: 2017			
Owner Occupied Housing Units	63.4%	63.9%	62.5%
Renter Occupied Housing Units	31.0%	31.0%	31.8%
Vacant Housing Units	5.6%	5.1%	5.8%
RACE:2017			
White	75.2%	74.8%	75.0%
Black	10.3%	9.0%	9.4%
Asian or Pacific Islander	5.5%	5.6%	5.9%
American Indian or Alaska Native	0.2%	0.3%	0.4%
Other Races	8.8%	10.3%	9.3%
ETHNICITY: 2017			
Hispanic	12.7%	15.0%	13.7%
Non-Hispanic	87.3%	85.0%	86.3%



## Ryan Lovern